## - About the AP-603 \_\_\_\_\_

The **AP-603** Replacement Foot fits a variety of Canon lenses and serves three main purposes:

- 1. Added Stiffness over the factory tripod mounting foot connected to a lens plate, reducing flex and vibration.
- 2. Functions as the Arca-Swiss style quick-release plate for your lens.
- 3. Creates a more ideal geometry for using your lens on the Wimberley Sidemount Head and Sidekick, allowing the lens to balance optimally.

Wimberley lens plates are compatible with Arca-Swiss style quick-release clamps such as those made by Wimberley, Kirk Enterprises, Really Right Stuff, Arca-Swiss, Markins, and others.

## Installation Instructions -

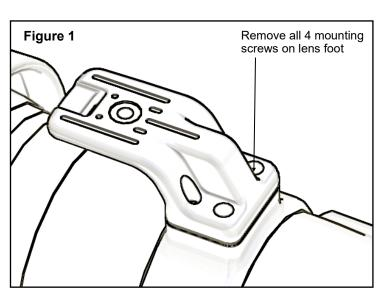
**1. Remove the factory foot from the lens.** Use the enclosed hex key to remove all four small mounting screws on the underside of the lens foot (Fig. 1).

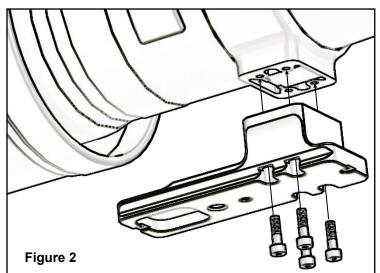
**2.** Attach the AP-603 plate to the lens using the four enclosed M4 x 14mm screws (Fig. 2).

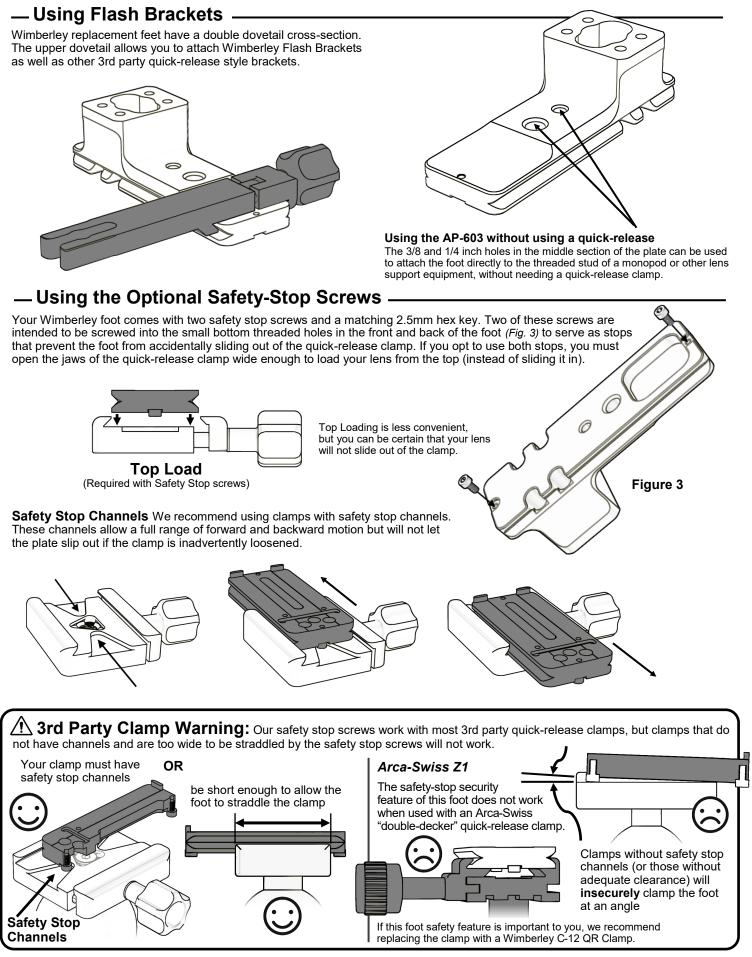
**3.** Drive the screw in until you first meet resistance, then turn it about 30° farther to establish appropriate, but not excessive, torque. Do not over tighten; it is possible to shear the head off the fastener with the hex key included.

**4. Install safety stop screws** as shown on page 2 (Fig. 3). Safety stop screws are not required, however they keep your lens and camera secure when using a compatible QR clamp.









Thank you for your interest in Wimberley products. If you have any questions or comments please feel free to contact us.